



Sizes All dimensions quoted are rounded to the nearest 5mm or nearest 1/2 inch





NOTCN11

NOTCN10 Trace Coffee Table W 1100 D 550 H 350 W 43 D 21.5 H 14



Trace Square Coffee Table W 850 D 850 H 250 W450 D 300 H 450 W 17.5 D 12 H 17.5 W 33.5 D 33.5 H 10





NOTCN200 Trace Coffee Table 600 Circular Dia 600 H 350 Dia 23.5 H14

NOTCN210 Trace Coffee Table 800 Circular Dia 800 H 350 **Dia** 31.5 H 14





About Trace

The Trace table range is an unmistakable product in the naughtone range. Traditionally seen with a clear glass top, Trace works equally well solid materials recessed flush into the steel frame. The repetition of shapes makes Trace an exquisitely balanced form, whether it's a coffee table or meeting table.

Compliance

- SCS Indoor Advantage[™] Gold Certificate
- naughtone is FSC®certified
 naughtone is FISP and ISO14001 certified
- Our tables are designed to meet or exceed all EN performance requirements per BS EN 15372:2016

Top Options



White / Black MFMDF ing Circular tables edge band square edge



Oak veneer Circular tables matching veneered square edge



Reverse painted glass Black / Opti-white Circular tables have a square polished edge



Clear toughened glass Circulartableshave a square polished edge



Walnut veneer Circular tables matching veneered square edge



naughtone RAL colors Circular tables have a square polished edge



White marble Circular tables have a square polished edge



Forbo Lino 8 x colors available Circular tables have a square polished MDF edge





White / Black Powder Coated Base Standard



RAL Powder Coated Base naughtone Colors





Sizes $\,$ All dimensions quoted are rounded to the nearest 5mm or nearest 1/2 inch



Trace Table 1600 (4 Seater) W 1600 D 800 H 750 W 63 D 31.5 H 29.5

NOTCN310 Trace Table 2200 (6 Seater) W 2200 D 900 H 750 W 86.5 D 35.5 H 29.5



NOTCN220 Trace Table 1200 Circular Dia 1200 H 750 Dia 47 H 29.5 Fortable top options see **Frog** Table on Page **66** Excludes clear glass NOTCN230 Trace Table 1400 Circular Dia 1400 H 750 Dia 55 H 29.5 For table top options see Frog Table on Page 66 Excludes clear glass





About Trace

The Trace table range is an unmistakable product in the naughtone range. Traditionally seen with a clear glass top, Trace works equally well solid materials recessed flush into the steel frame. The repetition of shapes makes Trace an exquisitely balanced form, whether it's a coffee table or meeting table.

Compliance

- SCS Indoor Advantage[™] Gold Certificate
- naughtone is **FSC®certified** (FSC®C134222)
- naughtone is **FISP** and **ISO14001** certified
- Our tables are designed to meet or exceed all EN performance requirements per BS EN 15372:2016

Top Options



White / Black MFMDF Circular tables ina edge band square edge



Oak veneer Circular tables matching veneered square edge



Reverse painted glass Black / Opti-white Circular tables have a square polished edge



Clear toughened glass Circular tables have a sauare polished edge



Walnut veneer Circular tables matching veneered square edge



Reverse painted glass in naughtone RAL colors Circular tables have a square polished edge



8 x colors available Circular tables have a square polished MDF edge






White / Black Powder Coated Base Standard



RAL Powder Coated Base naughtone Colors











Trace Table designed by IntheDetail 2006

Trace Table Technical Specifications

Trace Small Table Technical Specifications

Testing

Our tables are designed to meet or exceed all EN performance requirements per EN 15372:2008, which includes the following tests:

- Edges of top rounded or chamfered, no burrs or sharp edges
- Shall not be possible for load bearing parts to come loose unintentionally
- Shear and squeeze points during use
- Stability under vertical force Main surface
- Horizontal static load High
- Vertical static load
- Horizontal fatigue
- Vertical impact for tables without glass

Structural testing certifications

NOTCN200

Trace coffee table 600 circular BS EN 15372:2008, Level 2 Static load 120kg

NOTCN210 Trace coffee table 800 circular **ANSI/BIFMA X5.5 - 2014** Static load 125 lb

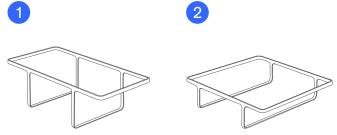
₹**7**7

If a component is damaged and needs replacing then please email our team with an image of the damaged part and reference your order number, we will be happy to facilitate any replacements.

Warranty

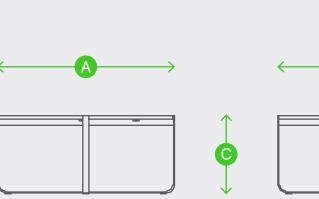
Servicing

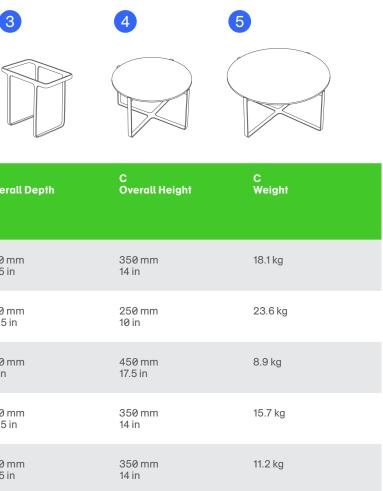
naughtone offers a **7 Year** conditions of naughtones naughtone.com/warranty



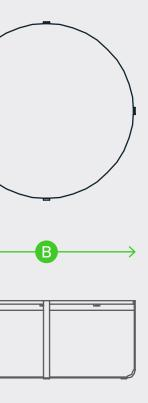
Product Code and Description All dimensions quoted are rounded to the nearest 5mm or nearest 1/2 inch	A Overall Width	B Overall
1 NOTCN100 Trace Coffee Table	1100 mm 43 in	550 mm 21.5 in
2 NOTCN110 Trace Square Coffee Table	850 mm 33.5 in	850 mm 33.5 in
3 NOTCN120 Trace Side Table	450 mm 17.5 in	300 mm 12 in
4 NOTCN200 Trace Coffee Table 600 Circular	600 mm 23.5 in	600 mm 23.5 in
5 NOTCN210 Trace Coffee Table 800 Circular	800 mm 31.5 in	800 mm 31.5 in

Measuring Guide

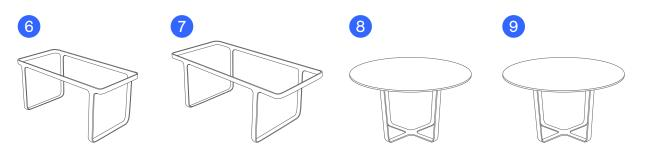




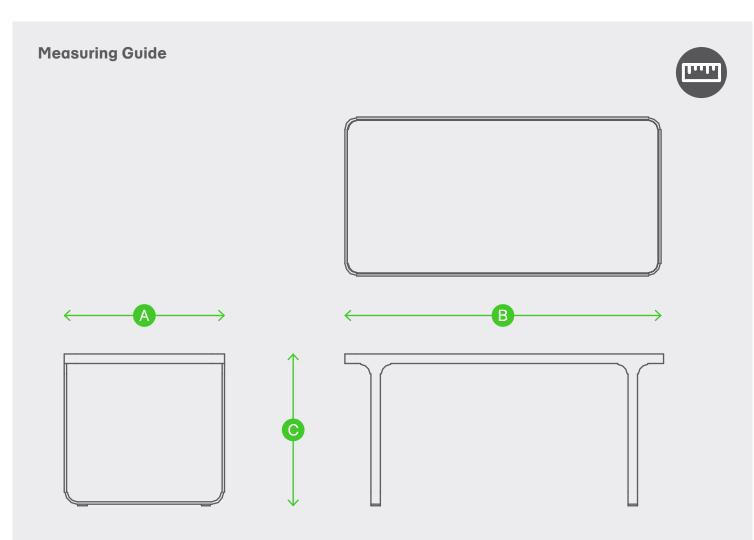




Trace Large Table Technical Specifications



Product Code and Description All dimensions quoted are rounded to the nearest 5mm or nearest 1/2 inch	A Overall Width	B Overall Depth	C Overall Height	C Weight
6 NOTCN300	1600 mm	800 mm	750 mm	80.1 kg
Trace Table 1600 (4 Seater)	63 in	31.5 in	29.5 in	
7 NOTCN310	2200 mm	900 mm	750 mm	98 kg
Trace Table 2200 (6 Seater)	86.5 mm	35.5 in	29.5 in	
8 NOTCN220	1200dia	1200dia	750 mm	53.7 kg
Trace Table 1200 Circular	47 in	47 in	29.5 in	
9 NOTCN230	1400dia	1400dia	750 mm	57.27kg
Trace Table 1400 Circular	55 in	55 in	29.5 in	



Trace Table Environmental Product Summary



Environment Attributes

- naughtone is FISP and ISO14001 certified
- naughtone is **FSC**[®] certified
- 15.7kg total weight (Trace table 600dia)
- 100% Recyclable (frame and glass top)
- 31.5% Post Consumer Recycled Content (frame and top)
- Indoor Advantage[™] Gold ANSI/BIFMA Furniture Emissions Standard (M7.1/X7.1-2011 R2016) and ANSI/BIFMA e-3-2014e (Credits 7.6.1, 7.6.2, 7.6.3)

These attributes can help you to achieve criteria towards LEED, BREEAM, Ska and WELL building certifications

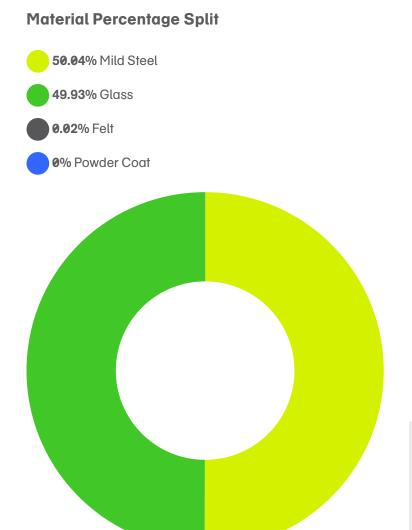








Trace Table Environmental Product Summary

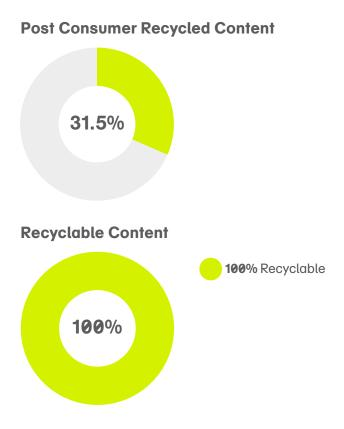


CSR Statement

naughtone has always considered the environment throughout our design and manufacturing process. We understand that as we continue to grow, so does our potential impact on our surroundings. As most of our raw materials are simple, we have great control over their sources, and are proud be able to offer FSC® certified upholstered products and use recycled metals in our table ranges. The addition of our North American manufacturing provision also helps to keep manufacturing miles to a minimum, as our market continues to grow in the USA. Finally, naughtone offers a 'bring back' programme, where the client is able to return the product to our factory, where we will be happy to breakdown and recycle the parts for you.

Where sustainable sources are quoted, and a chain of custody is required by a customer this must be indicated on the purchase order to naughtone A chain of custody requested after an order has been placed or delivered may be difficult to recover Figures stated in the Environmental product summary may vary based on model and options selected, we have based this document on a specific example when produced in the United Kingdom. Recycled content calculations are taken from supplier information and industry averages, material variables are likely to affect the figures which may result in higher or lower percentages.

This document will be reviewed and updated periodically and is subject to change without notice.



Product Specific Design Statement

The Trace table is available in a variety of shapes, sizes and finishes but for the purpose of this document we have a specific example:

Trace coffee table with a clear glass top

Trace is handmade from cold drawn mild steel bar, then weld jointed together and hand polished to create a smooth surface. The finished single piece frame is finished with a zinc primed polyester powder coat.

The clear glass top is made from toughened glass which is cut by a CNC router and the square edge is then polished. The glass top sits into the frame without fixings and is easily disassembled.



1 Design

Every aspect of the naughtone product ranges has been designed with the environment considered, from ethical material choice and production efficacy to storage efficiency and ease of disassembly.

Dense foam sets and resilient fabrics are selected for their longevity and effectiveness across sectors. Durable high quality finishes such as powder coated bases in a range of colors allow clients the freedom of finish options. Finish samples are available allowing clients to make informed decisions and retain to add to their finish libraries for future reference.

2 Raw Material

Local supply of raw materials is employed for the production of our products when possible, procured from suppliers that are quality inspected for extraction methods and meet the highest environmental standards.

3 Production

As many of our products are assembled by hand the energy expenditure wasted from machinery during the production process is kept to a minimum.

All fabrics are cut to ensure optimum efficiency with fabric usage and reduced waste consumption per unit.

All production sites have recycling facilities for any excess product that cannot be used elsewhere, which is then managed by a professional third party.

4 Distribution

Distribution of naughtone products generally occurs directly between the manufacturing site to the client. Production is localised when possible to the US or UK regions, reducing the carbon footprint and miles travelled for each product.

Many items are flat packed for delivery or shipped disassembled with efficient, minimised packaging; optimizing the transportation vessel space.



naughtone products do not require energy or water to function, thus no environmental exchange takes place and no waste is generated during the life of the product.

The only foreseeable need is the cleaning of the product for general maintenance. This includes regular vacuuming to remove dirt and dust particles on upholstery items, and using a dry or damp cloth to wipe non-upholstery items.

This is recommended for all products utilised under conditions of normal wear and is expected to have negligible environmental impacts.



Although our products are durable and demonstrate timeless design, naughtone products are manufactured in such a way that they can be easily disassembled at the end of life and most of the componentry can be either recycled or re-used as applicable.

As a company we are also happy to accept the return of products, to help re-home or recycle furniture or components at the end of the products useful life.

naughtone

Useful Beautiful Furniture British Designed Since 2005

UK Showroom

6 Bakers Yard Clerkenwell London EC1R3DD T:+44 (0)2038922788

US Showroom

Suite 10–110 222 Merchandise Mart Plaza Floor 10 Chicago IL 60654

naughtone HQ

Knaresborough Tech Park Manse Lane Knaresborough HG58LF

T:+44(0)1423816500 E:sales@naughtone.com

www.naughtone.com

www.naughtone.com

Trace Table 2019